

Project name:		
Fixture type:		
Date:		

Unique™ 4" Round Deep Baffle for Koto™ Module

One Piece die-cast trims with Twist-&-Lock system for easy installation



Features

- Convenient Twist-&-Lock design for ease of installation.
- Diecast construction for lasting quality.
- 5" O.D. 3 7/8" I.D. 1 3/4" H
- 35° Adjustability

Technical Details

Construction: Diecast aluminum with a powder coated finish.

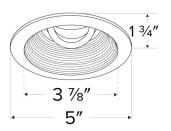
Installation: Twist-lock design allows for easy mounting onto the Koto™ LED Module. Clips securely mount trim into the housing and keeps ring flush with ceiling.

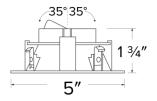
Specifications

Damp Location cUL Listed

Lamp: Koto™ LED Module.

Dimensions





Product Numbers

Item	Finish
ELK4719W	All White

Product Number Builder Example: ELK4719W

Unique™ 4" Round Deep Baffle

Finish

ELK4719

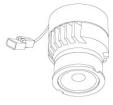
W All White

Compatible Products



For use with 4" Koto™ Twist-On Trims

Koto™ LED Module



Koto™ LED Module ELK07, ELK09, & ELK11

PRODUCT NUMBER BUILDER Koto[™] LED Lumens Color Module Temperature 750 lm 27 2700K 950 lm 3000K 09 30 1150 lm 35 3500K 40 4000K SD Sunset



Dimming

(For ELK09 & ELK11)

12V AC Retrofit Koto™ LED Module

Beam Angle

(blank) 38° lens (Standard)

18° lens

25° lens

60° lens

(ELK07 Only)

18° - 50° Adjustable

For retrofitting 4" Bi-Pin 12V AC GU5.3 Housings

Product Number

ELK0827-12 800 lm, 2700K, 12V AC **ELK0830-12** 800 lm, 3000K, 12V AC **ELK08SD-12** 800 lm, Sunset, 12V AC

ACCESSORIES





L50W

L50B

White

Black

Lens

EP731C 18° Lens EP732C 25° Lens EP733C 38° Lens EP734C 60° Lens

Included with standard module

Secondary Outlier

 L45
 Hex Louver
 L57
 White Hex Louver

 L46
 Linear Lens
 L52
 Blue Lens

 L47
 Spread Louver
 L53
 Pink Shifter

L49 Frosted Lens L51 Color Shifter

> *Standard module includes 38° installed with 25° & 60° field changeable lenses.

ELK08CT5 825 lm, 5-CCT, 120V 1000 lm, 5-CCT, 120V

Product Number

Koto™ LED Module

with 5-CCT Switch

4" Koto™ Dedicated LED ICA Housings



4" ICA Maximum Adjustability Housing

New Construction

CAT NO.	SPECIFICATIONS
EL485ICA	Maximum Adjustability



4" ICA Housing
New Construction

CAT NO.	SPECIFICATIONS
EL490ICA	14W, 120/277V
EL490ICA-EM5	Emergency Battery Back-up (90 minutes)



4" R-60 Spray Foam Insulation Housing
New Construction

CAT NO.	SPECIFICATIONS
EL490AJICA	Maximum Adjustability, For use in R60 or Chicago plenum



4" ICA Housing Remodel

CAT NO.	SPECIFICATIONS
EL490RICA	14W, 120V



2-Hour Fire Rated 4" ICA Housing
New Construction

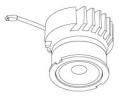
CAT NO.	SPECIFICATIONS
FI 48FICA	71/2" Height Sound Rated

Compatible Products



For use with 4" Koto™ Twist-On Trims

Koto™ Architectural LED Light Engine



Koto™ LED Light Engine ELK19 - ELK21

PRODUCT NUMBER BUILDER							
Koto [™] LED Lumens Light Engine		Lumens	Color Temperature		ı	Beam Angle	
ELK							
	19	750 - 850 lm	27D	2700K	(blank)	38° lens (Standard)	
	21	1100 - 1500 lm	30D	3000K	-S	18° lens	
			35D	3500K	-N	25° lens	
			40D	4000K	-W	60° lens	
			SD	Sunset Dimming (ELK19 Only)	-FC	18° - 50° Adjustable (ELK21 Only)	

*Standard module includes 38° installed with 25° & 60° field changeable lenses

ACCESSORIES



EP731C 18° Lens EP732C 25° Lens EP733C 38° Lens EP734C 60° Lens *EP732C, EP733C, EP734C

L50W White L50B Black



Secondary Optics				
Hex	L57	White Hex		
Louver		Louver		
Linear Lens	L52	Blue Lens		
	Hex Louver	Hex L57 Louver		

47 Spread Louver L53 Pink Shifter49 Frosted LensL51 Color Shifter

4" Koto™ Architectural Recessed Housings



4" Maximum Adjustability ICA Housing
Use with ELK21 Series Module
Not for use with ELK19 Series Module
New Construction

CAT NO.	SPECIFICATIONS
E4LK47ICA	1350 lm, 15.7W, 120V, Triac/ELV
E4LK48ICAD	1350 lm, 15.7W, 120/277V, 0-10V/Triac/ELV
E4LK78ICA	1500 lm, 18.9W, 120V, Triac/EL
E4LK79ICAD	1500 lm, 18.9W, 120/277V, 0-10V/Triac/ELV



4" Shallow Maximum Adjustability ICA Housing 1000 Im (14.7W) w/ELK19 Series Module 1200 Im (14.7W) w/ELK21 Series Module New Construction

CAT NO.	SPECIFICATIONS	
E4LK98ICA	120V, Triac/ELV	
E4LK99ICAD	120/277V, 0-10V/Triac/ELV	



4" Standard ICA Housing 800 Im (11.8W) w/ELK19 Series Module 1000 Im (11.8W) w/ELK21 Series Module New Construction

CAT NO.	SPECIFICATIONS
E4LK87ICA	120V, Triac/ELV
E4LK87ICA-EM1	Emergency Battery Back-Up
E4LK88ICAD	120/277V, 0-10V/Triac/ELV
E4LK88ICAD-EM1	Emergency Battery Back-Up



4" Standard ICA Housing 800 lm (11.8W) w/ELK19 Series Module 1000 lm (11.8W) w/ELK21 Series Module Remodel

CAT NO.	SPECIFICATIONS
E4LK87RICA	120V, Triac/ELV
E4LK88RICAD	120/277V. 0-10V/Triac/ELV



2-Hour Fire Rated 4" ICA Housing 750 Im (11.8W) w/ELK19 Series Module 950 Im (11.8W) w/ELK21 Series Module New Construction

CAT NO.	SPECIFICATIONS
ELK93FICA	120V, Triac/ELV
FLK94FICAD	120/277V 0-10V/Triac/FLV