

Project name:

Fixture type:

Date:

## Pex<sup>™</sup> 4" Square Adjustable Pinhole

Pex<sup>™</sup> Precision die-cast adjustable trims with twist-&-lock system for easy Koto<sup>™</sup> Module installation



**Black Reflector** 

with White Trim

Haze/White Trim

Finish

All White

All Black

All Bronze

Black with White Trim

Haze with White Trim

All Black

Options

All White

All Bronze

Item

ELK4227W

ELK4227B

ELK4227BB

ELK4227BZ

FI K4227H

Product Numbers

#### Features

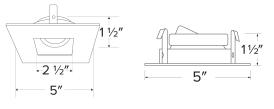
- 35° tilt (for EL485ICA), 25° tilt (for EL490 Series).
- 30° tilt with E3LK Series (Architectural Koto<sup>™</sup> Module & Housings)
- 5″ Sq.
- Convenient twist-lock design for easy installation.
- Damp Location Rated.
- Lamp: Koto<sup>™</sup> LED Module.

#### **Technical Details**

Construction: Diecast aluminum with a powder coated finish.

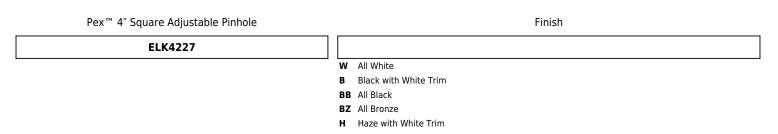
Installation: Twist-lock design allows for easy mounting onto the Koto™ LED Module.

Lamp: Koto<sup>™</sup> LED Module.



Dimensions:

### Product Number Builder Example: ELK4227W

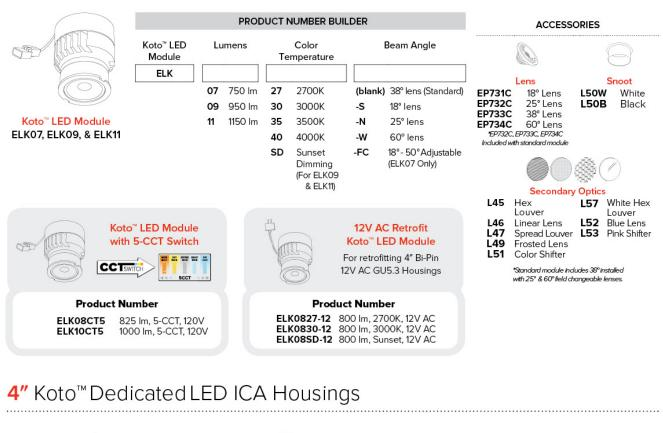


## **Compatible** Products



For use with 4" Koto<sup>™</sup> Twist-On Trims

### Koto<sup>™</sup> LED Module





4" ICA Maximum Adjustability Housing New Construction

CAT NO.	SPECIFICATIONS
EL485ICA	Maximum Adjustability

a the second
A A
4" ICA Housing

	Remodel
CAT NO.	SPECIFICATIONS

EL490RICA 14W, 120V



4" ICA Housing New Construction

CAT NO.	SPECIFICATIONS
EL490ICA	14W, 120/277V
EL490ICA-EM5	Emergency Battery Back-up (90 minutes)



2-Hour Fire Rated 4" ICA Housing New Construction

CAT NO.	SPECIFICATIONS
EL48FICA	7 1⁄2" Height, Sound Rated



4" R-60 Spray Foam Insulation Housing New Construction

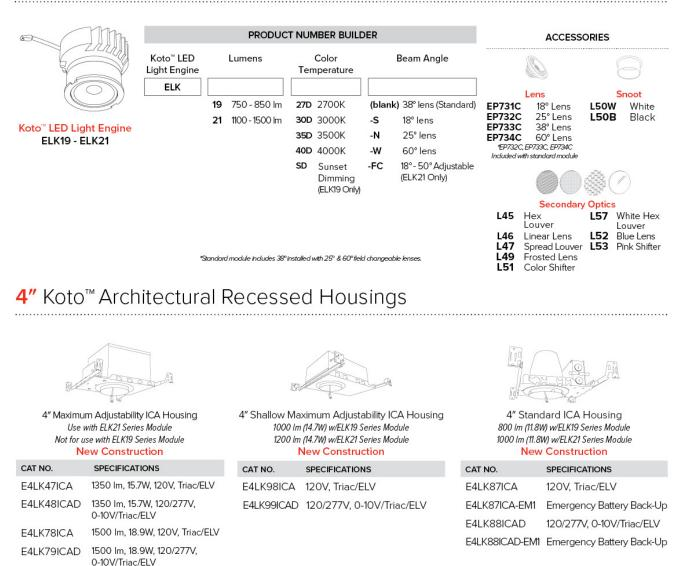
CAT NO.	SPECIFICATIONS
EL490AJICA	Maximum Adjustability, For use in R60 or Chicago plenum applications

# **Compatible** Products



For use with 4" Koto" Twist-On Trims

### Koto<sup>™</sup> Architectural LED Light Engine





4" Standard ICA Housing 800 lm (11.8W) w/ELK19 Series Module 1000 lm (11.8W) w/ELK21 Series Module Remodel

CAT NO.	SPECIFICATIONS
E4LK87RICA	120V, Triac/ELV
E4LK88RICAD	120/277V, 0-10V/Triac/ELV



2-Hour Fire Rated 4" ICA Housing 750 lm (11.8W) w/ELK19 Series Module 950 lm (11.8W) w/ELK21 Series Module New Construction


CAT NO.	SPECIFICATIONS
ELK93FICA	120V, Triac/ELV
ELK94FICAD	120/277V, 0-10V/Triac/ELV

# **Compatible** Products



For use with 4" Koto<sup>™</sup> Twist-On Trims

### Koto<sup>™</sup>24V DC LED Light Engine



\*Standard module includes 38° installed with 25° & 60° field changeable lenses.

	ACCESS	ORIES	
		(	3
1	ens	s	Snoot
EP732C EP733C EP734C *EP732C, E	18° Lens 25° Lens 38° Lens 60° Lens 7733C, EP734C astandard module	L50W L50B	
			$\overline{\mathcal{O}}$
	Secondary		
	lex .ouver		Vhite Hex .ouver
L46 L	inear Lens.	L52 E	Blue Lens

Spread Louver L53 Pink Shifter

4" Koto<sup>™</sup> Dedicated LED ICA Housings (24V DC Input)



24V DC 4" ICA Maximum Adjustability Housing New Construction

SPECIFICATIONS

#### CAT NO.

52

24V DC Koto<sup>™</sup> LED Light Engine

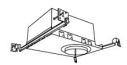
E24V485ICA Maximum Adjustability \*Requires 24V DC Transformer



24V DC 4" ICA Housing New Construction

#### CAT NO. SPECIFICATIONS

E24V490ICA \*Requires 24V DC Transformer



Frosted Lens

Color Shifter

147

L49

L51

24V DC 4" R-60 Spray Foam Insulation New Construction Housing

CAT NO.	SPECIFICATIONS
E24V490AJICA	Maximum Adjustability, For use in R60 or Chicago plenum applications
*Requires 2	4V DC Transformer



24V DC 4" ICA Housing Remodel

CAT NO. SPECIFICATIONS E24V490RICA "Requires 24V DC Transformer

0	

24V DC 2-Hour Fire Rated 4" ICA Housing New Construction

CAT NO.	SPECIFICATIONS	
E24V48FICA	7 ½" Height	
Sound Rated *Requires 24V DC Transformer		