

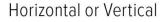
Project name:

Fixture type:

Date:

Mini LED Step Light with Open Faceplate

ELCO's Ibis Collection consists of diecast wet location mini LED Step Lights which are offered in 2W or 3W, 3000K or 4000K, 120V or 12V AC/DC in round or rectangle with an Angled Louver, Open Frame Lens or Scoop Faceplate in a sharp White, Black, Nickel or Copper powder coated finish.





Features

- Single Piece Diecast aluminum faceplate.
- Powder Coated Faceplate.
- Vertical or Horizontal Mounting.
- Integrated LED board and driver.
- Diffused lens behind faceplate.
- Wet Location listed for indoor or outdoor use.
- Mounts in a standard single gang box.
- Life span of 50,000 hours L70.
- Input Volt: 12V OR 120V. (12V units work with 12V AC or 12V DC supply)
- Rated: IP67.

Technical Details

Optics: Frosted lens diffuses light and illuminates walkway.

Construction: Diecast Faceplate with smooth powder coat finish. LED board and driver integrated in housing. Security screws for mounting faceplate to box included.

Installation: Easily installs into a standard single gang switch box.

Electrical:

- Ambient operating temperature -23°F (-5°C) to 113°F (45°C).
- 120V ELST95: Driver input of 120V 50/60Hz connects directly to line voltage power.
- 12V ELST91: Input of 12V requires an external transformer. (12V units work with 12V AC or 12V DC supply)

LED Technology:

- 90+ CRI for extremely accurate color rendering.
- Lumen Maintenance of 50,000 hours L70 Life.
- LED Array.

Listings: cETLus listed for Wet Location.

Specifications

Wattage	2W
Voltage	12V
Color Temp.	3000K
Lamp Type	LED
CRI	90+
Wet Location	Listed

Options

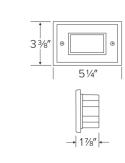




Bronze

Dimensions

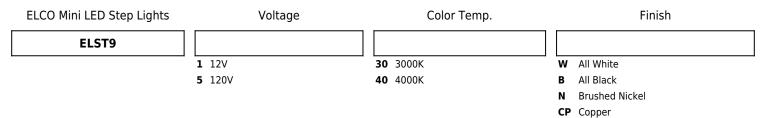
Copper



Product Number

Item	Lamp type	сст	Watts	Voltage	Finish
ELST9130B	LED	3000K	2W	12V	All Black

Product Number Builder Example: ELST9130B



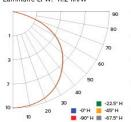
BZ All Bronze

Photometric Report

Mini LED Step Light with Open Faceplate

PHOTOMETRIC REPORT

Product #: ELST9540 Wattage / Lumens: 2.2W / 24.7 lm Luminaire LPW: 11.2 lm/W



CANDLE POWER SUMMARY

0°

10

10

9

9

8

6

4

2

1

0

0

Degress Vertical

0

5

15

25

35

45

55

65

75

85

90

ILLUMINANCE AT A DISTANCE

Distance to Target Plane	Center Beam Footcandles	Beam Diameter
4'	0.62	10.4′
6'	0.28	15.6′
8'	0.15	20.8'
10′	0.10	26.0'

ZONAL LUMEN SUMMARY

	Zone	Lumens	%Luminaire
	0-30°	7.6	30.7
55 10	0-40°	12.3	49.7
	0-60°	20.9	84.7
-	0-90°	24.7	100