

Project name:	
Fixture type:	
Date:	

# 4" LED Module & Driver with Reflector Trim

The perfect lighting solution for high-end residential projects with existing housings.



### **Features**

- Module includes LED Module Driver.
- Triac/ELV dimming.
- Can be used in dedicated LED housings from ELCO or used to retrofit medium base (E26) housings.
- Life span of 50,000 hours L70.
- USA designed and assembled.
- Limited 5 year warranty.

## **Specifications**

Wattage	11.4W
Lumens	850 lm
Voltage	120V
Color Temp.	2700K
Dimmable	Triac/ELV
Lamp Type	LED
Beam Angle	60°
CRI	93+
Wet Location	Listed

### **Technical Details**

**Optics**: Frosted polycarbonate module lens diffuses light evenly throughout while reducing glare with LED technology.

**Trim Construction**: Reflector is two piece trim for maximum color versatility. Design allows for minimal glare and a strong glare cut-off. Trim is constructed of metal for lasting durability.

#### LED Technology:

- Extremely accurate Color Rendering Index of 93+.
- Efficacy of 97 lumens per watt.
- Lumen Maintaince of 50,000 hours L70 Life based on LM80 standardized test results.
- Superior Thermal Management by utilizing ELCO Red heat sink.
- Instant On to Full Brightness technology.
- No LED pixilation.

**Sunset:** Sunset color temperature is our dim-to-warm LED technology that allows the color temperature to become warmer as the product is dimmed. Our SUNSET items start at 3000K and go as low as 1800K when dimmed. For Sunset dim technology be sure to order an item with "Sunset" in the Color Temperature (CCT) attribute

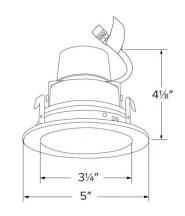
Listings: cUL Listed for Wet Location. RoHS Compliant. California Title 24 (JA8-2016-E).

#### **Options**



Black w/White Trim Chrome w/White Haze w/White Trim
Trim

#### **Dimensions**



## Product Number Builder Example: E410R0827W

ELCO 4" Reflector	Lumens	Color Temp.		Finish	Beam Angle
E410R					
	<b>08</b> 850 lm	<b>27</b> 2700K	w	All White	60º lens
		<b>30</b> 3000K	ВВ	All Black	<b>-F</b> 38º lens
		<b>35</b> 3500K	BZ	All Bronze	-N 24º lens
		<b>40</b> 4000K	В	Black with White Trim	<b>-S</b> 15º lens
		<b>50</b> 5000K	c	Chrome with White Trim	
		SD Sunset 1	н	Haze with White Trim	
			MW	Matte White	
			МВ	Matte Black	

 $<sup>^{\</sup>mathrm{1}}$  Sunset, Dim to Warm technology, automatically transitions from 3000K to 1800K when dimmed

## **Compatible** Products

For use with 4" LED Inserts



## 4" Dedicated LED IC Housings



4" 2-Hour Fire Rated **New Construction** 



4" LED Housing

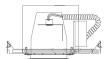
New Construction



4" LED Housing Remodel

CAT NO.	SPECIFICATIONS	CAT NO.	SPECIFICATIONS	CAT NO.	SPECIFICATIONS
EL49FICA	14W Max.	EL490ICA	14W Max.	EL490RICA	14W Max.

## 4" E26 Base Housings

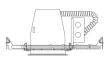


4" IC Housing

New Construction

1070 mmmm	

4" IC Housing Remodel

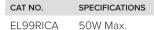


4" Non-IC Housing **New Construction** 



4" Non-IC Housing Remodel

CAT NO.	SPECIFICATIONS		
EL99ICA	50W Max.		



**CAT NO. SPECIFICATIONS** EL99A 50W Max.

**CAT NO. SPECIFICATIONS** EL99RA 50W Max.



**PSA30**Medium base to Ideal terminal connector



PSA31 GU10 to Ideal connector PSA31 Available for retrofitting GU10 housings (Not shown above)



## Dimmer Compatibility Chart LED Module & Driver

## For Reference Only

Testing conducted by ELCO Lighting is not a substitute for and does not imply certification by an independent laboratory or any other standards certification. Refer to manufacturer specifications for more detailed information on product certifications and standards. Consult the dimmer manufacturer prior to installation to ensure compatibility.

Manufacturer	Product	Part Number	Dimmed Light Output Range
Triac/ELV			
Cooper	ASPIRE Decorator Single Pole/3-Way Dimmer	9573WS	10% - 100%
Cooper	DEVINE Decorator Dimmer	DI06P-A-K	10% - 100%
Legrand	Adorne® Paddle 450W Single Pole/3-Way Dimmer	ADPD453L-W2	10% - 100%
	Illumatech Single Pole/3-Way Incandescent Dimmer	IPI06	10% - 100%
Leviton	Decora Sureslide Single Pole Slide-to-Off Incandescent Dimmer	6631-LW	10% - 100%
	Decora Sureslide Single Pole/3-Way Magnetic Low Voltage Dimmer	6613-PL	8% - 100%
	Skylark® Single Pole/3-Way Incandescent/Halogen "Eco-Dim" Dimmer	S-603PG	5% - 85%
	Diva® C•L Single Pole/3-Way Dimmer	DVCL-153PR	7%-100%
Lutron	Ariadni Single Pole/3-Way Dimmer	AY-600P-AL	10% - 100%
	Maestro® Incandescent/Halogen Digital Fade Dimmer	MRF2-600M-WH	10% - 100%
	Skylark® Single Pole/3-Way Incandescent/Halogen Dimmer	S-600P-AL	10% - 100%
	Diva® Single Pole Incandescent/Halogen Dimmer	DV-600P-WH	10% - 100%
	Nova® Single Pole Incandescent/Halogen Slide-to-Off Dimmer	N-600	10% - 100%
	Skylark® Single Pole Magnetic Low Voltage Dimmer	SLV-600-WH	8% - 100%
	Glyder® Single Pole Magnetic Low Voltage Dimmer	GLV-600-WH	8% - 100%

<sup>\*</sup>NOTE: Refer to dimmer manufacturer's documentation for installation instructions and circuit details

Disclaimer: Minimum and maximum loads for LEDs and CFLs are given in number of lamps and may vary depending on the lamp being used. Testing conducted by ELCO Lighting is not a substitute for and does not imply certification by an independent laboratory or any other standards certification. Refer to manufacturer specifications for more detailed information on product certifications and standards.

2042 E. Vernon Ave. Vernon CA 90058 Tel 323.231.2600 Fax 323.231.3200 elcolighting.com